# STATUS OF THE GALACTIC CENTER GAMMA-RAY EXCESS

REBECCA LEANE SLAC NATIONAL ACCELERATOR LABORATORY

IDM 2020 JUL 22<sup>nd</sup> 2020



#### OUTLINE

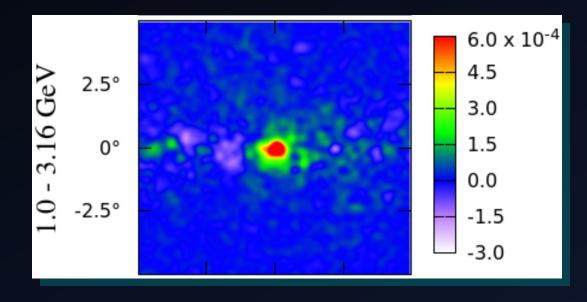
- Introduction to the Galactic Center Excess (GCE)
  - Brief background and characteristics
- Dark matter vs pulsars?
  - How to tell hypotheses apart
  - Latest developments
- Understanding systematics
  - Subtleties behind GCE analyses
- Ways forward

#### THE GALACTIC CENTER GEV EXCESS

- Highly significant bright excess in gamma rays
- Detected by the Fermi gamma-ray Space Telescope
- Peaked at 1-3 GeV

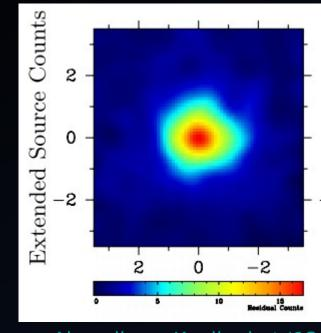
#### See for example:

Hooper, Goodenough (2009, 2010) Hooper, Linden (2011) Abazajian, Kaplinghat (2012) Gordon, Macias (2013) Daylan, et al. (2014) Calore, Cholis, Weniger (2014) Murgia, et al. (2015) Ackermann et al. (2017)



Daylan+, '14

#### MORPHOLOGY

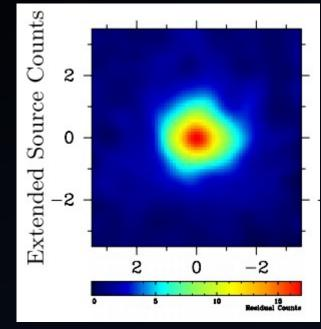


Abazajian+ Kaplinghat '12

Spherically symmetric around Galactic Center

Scales like r <sup>-2.4</sup> extending out to around 10°, roughly fits standard dark matter (NFW) profile Hooper+Slatyer '13

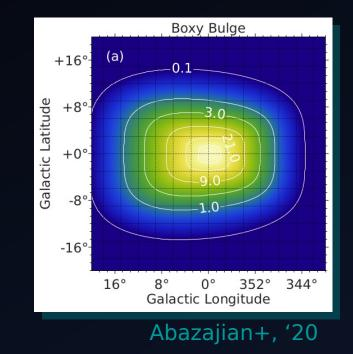
#### MORPHOLOGY



Abazajian+ Kaplinghat '12

Spherically symmetric around Galactic Center

Scales like r <sup>-2.4</sup> extending out to around 10°, roughly fits standard dark matter (NFW) profile Hooper+Slatyer '13

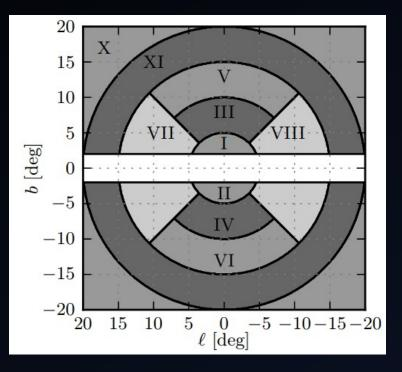


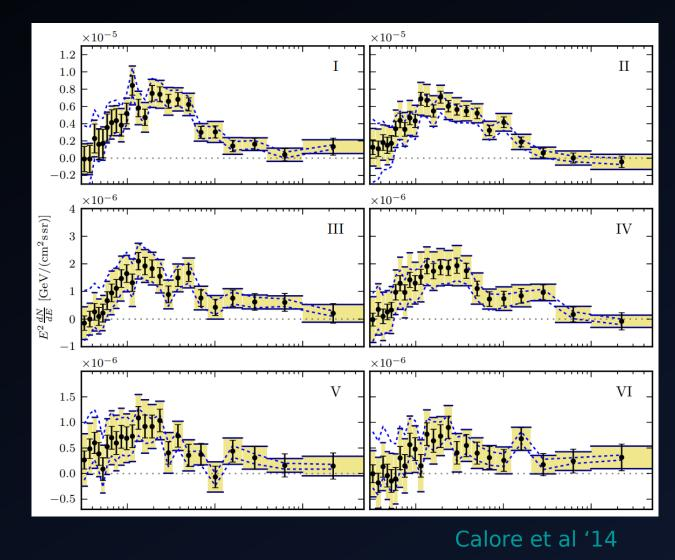
# Some recent studies find bulge preference

Macias+, '16 Bartels+, '17 Macias+, '19 Abazajian+, '20

#### SPECTRUM

 Shape appears to be uniform throughout the Inner Galaxy

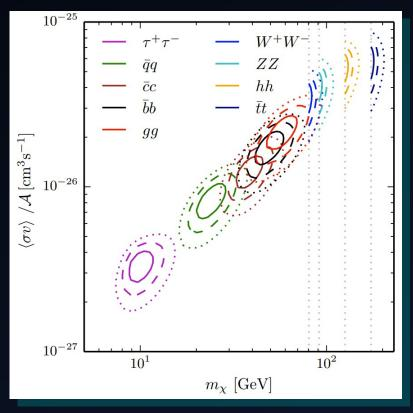




#### INTENSITY+SPECTRUM

Spectrum well fit by a ~20-60 GeV dark matter particle annihilating to hadronic final states

...with the intensity expected of thermal particle dark matter



Calore et al '14

### SIGNAL OF ANNIHILATING DARK MATTER?

- Morphology consistent?
  - approximately spherical
  - extending well out of the center
- Intensity of thermal particle dark matter
  - can match thermal relic annihilation cross section
- **Spectrum** consistent: invariant with position and shape


If dark matter, first evidence of DM – SM interactions: want to get to the bottom of this!

#### DARK MATTER VS PULSARS

#### PULSARS AS THE EXCESS

- Pulsars are rapidly spinning neutron stars
- Pulsars also match the gamma-ray energy spectrum

 Pulsars appear as point sources to Fermi, which mean they have angular extent below detector thresholds




### POINT SOURCES AS THE EXCESS

Resolved Point Sources:

Bright enough to be individually detected

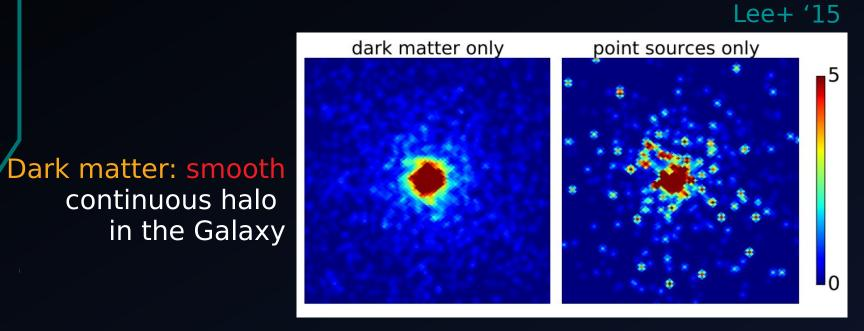
#### • Unresolved Point Sources:

Too dim to be individually detected, cannot be individually resolved, but collectively could explain GCE



### DISTINGUISHING DM vs. POINT SOURCES

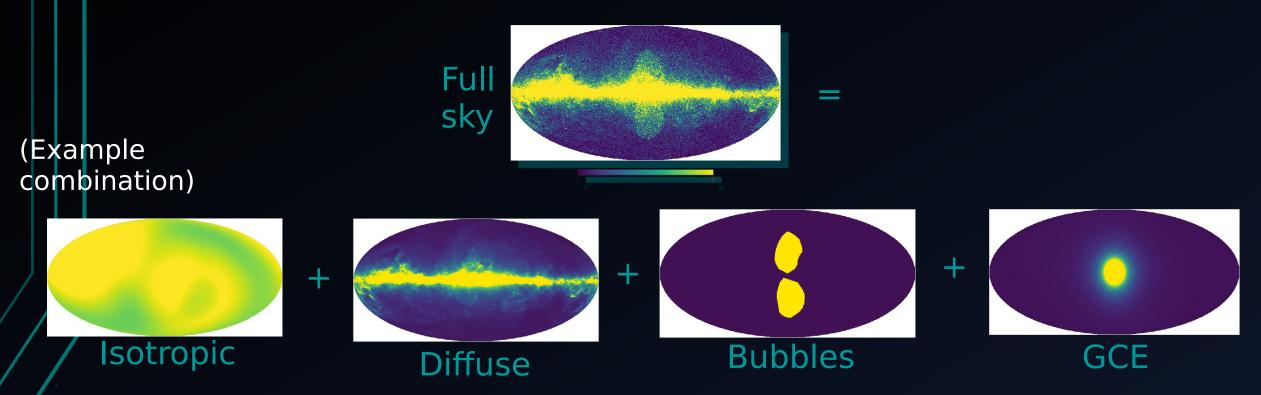
Counts of gamma rays from point sources exhibit different statistical behavior compared to those from annihilating DM:



continuous halo

Point Sources: clumpy individual sources

#### METHOD 1: TEMPLATE FITTING



Build up picture of gamma ray sky by modeling individual components

Allow all components, or "templates" to float, see if smooth or clumpy is preferred for the GCE template (Lee+ 15)

#### METHOD 2: WAVELETS

Use wavelet transform to look for peaks in the data

As before,

<u>Clumpy (peaks):</u>

point sources

#### Smooth (no peaks):

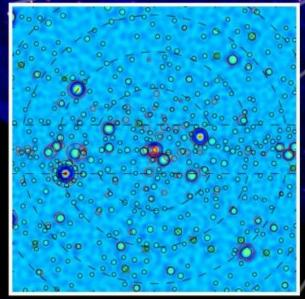
either no point sources, or very faint point sources

Hi, Dr. Elizabeth? Yeah, vh... I accidentally took the Fourier transform of my cat... Meow!

### POINT SOURCES AT THE GALACTIC CENTER?

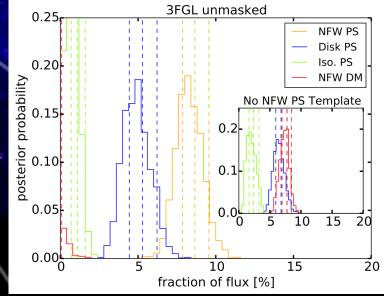
**2015 Status:** Consensus towards point source explanation, evidence for "clumpy" rather than "smooth" signal

#### **Wavelet transformation**



Bartels et al. 2016

#### Non-Poissonian noise



Lee et al. 2016

Image: C.Weniger

### POINT SOURCES AT THE GALACTIC CENTER?

**2015 Status:** Consensus towards point source explanation, evidence for "clumpy" rather than "smooth" signal

#### **Wavelet transformation**

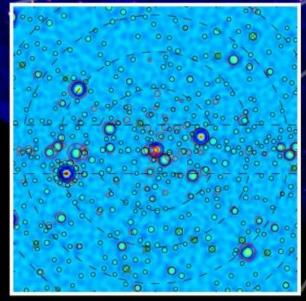
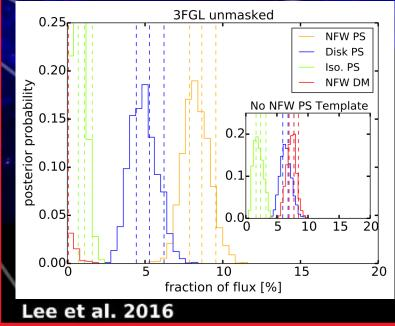


Image: C.Weniger

Bartels et al. 2016

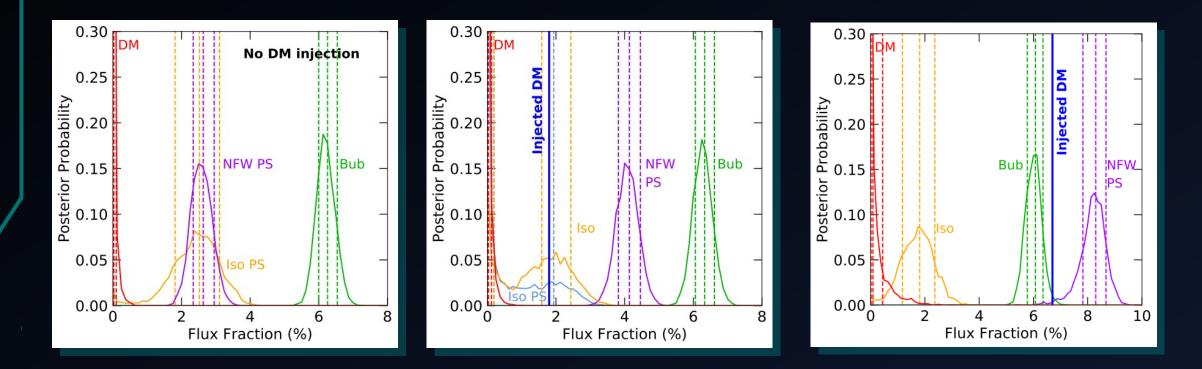
#### Non-Poissonian noise



#### DARK MATTER STRIKES BACK

RL+Slatyer, PRL '19

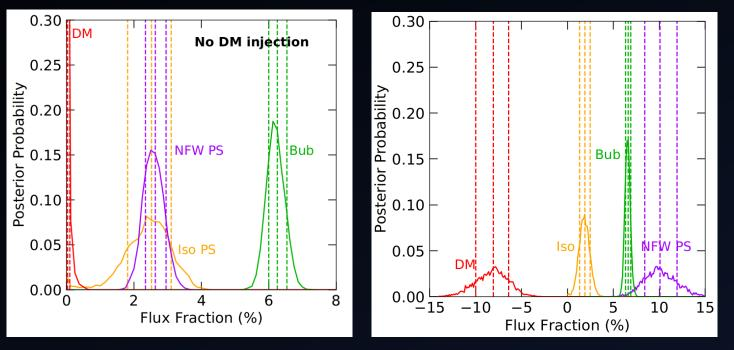
Mismodeling can hide a dark matter signal !



Systematics not under control, need to be understood to claim any robust result

#### ALTERNATIVE TO INJECTION: GOING NEGATIVE

Prior of DM normalization only allowed to float positive



Prior of DM normalization also allowed to float negative

Shows the degeneracy of smooth signals (DM vs faint point sources) does not explain this behavior

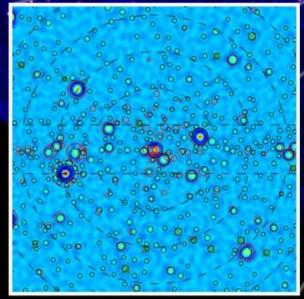
Observed that degree of oversubtraction varied with diffuse models; effect likely due to diffuse mismodeling

RL+Slatyer, PRL '19

### POINT SOURCES AT THE GALACTIC CENTER?

**2019 Status: Interpretation of both papers challenged** 

#### **Wavelet transformation**



Bartels et al. 2016

#### Non-Poissonian noise

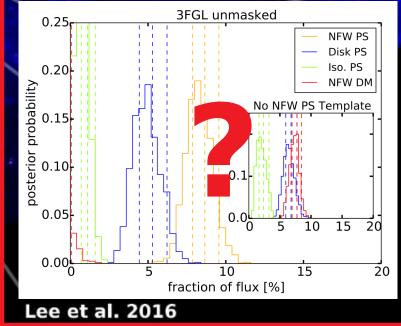

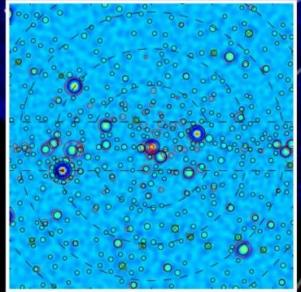


Image: C.Weniger

#### POINT SOURCES AT THE GALACTIC CENTER?

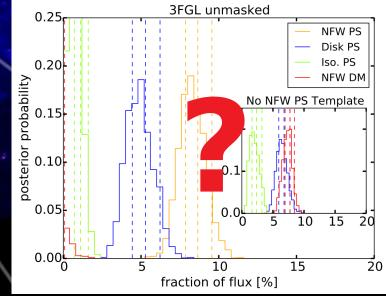
#### **2019 Status: Interpretation of both papers challenged**





Bartels et al. 2016

#### Non-Poissonian noise



Lee et al. 2016

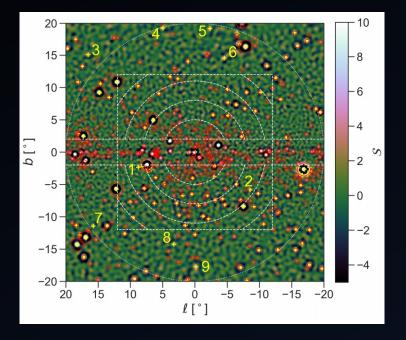
mage: C.Weniger

#### WAVELET METHOD RE-EVALUATION

Updated to mask out Fermi's new point source catalog.

#### WAVELET METHOD RE-EVALUATION

Updated to mask out Fermi's new point source catalog.

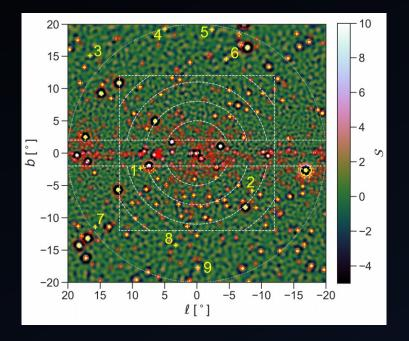


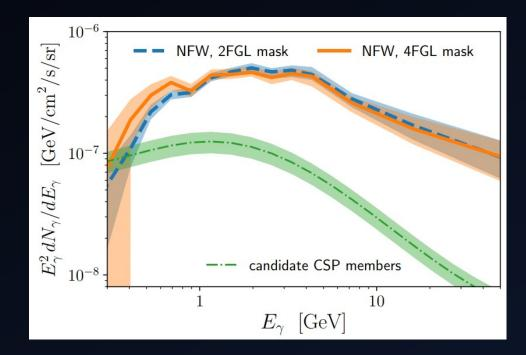
# Turns out the 2015 paper correctly found point sources

Zhong, McDermott, Cholis, Fox, PRL '19

#### WAVELET METHOD RE-EVALUATION

Updated to mask out Fermi's new point source catalog.





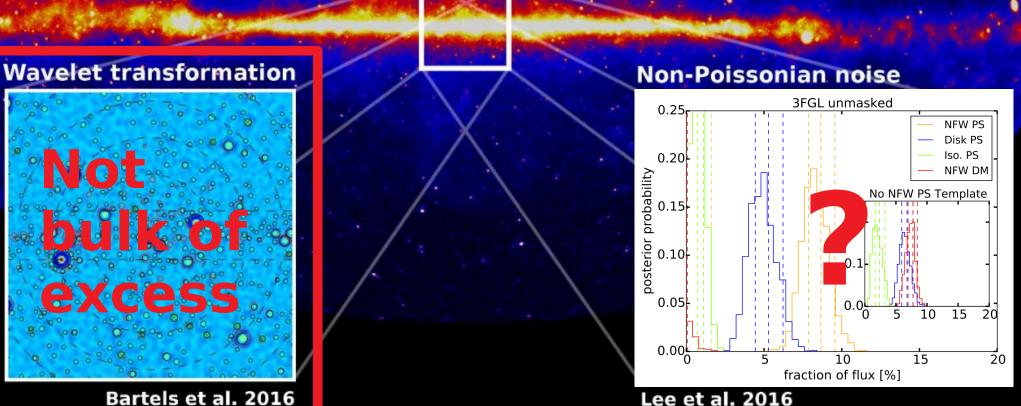
# Turns out the 2015 paper correctly found point sources

...but **not** point sources that can explain bulk of the excess.

Zhong, McDermott, Cholis, Fox, PRL '19

# POINT SOURCES AT THE GALACTIC CENTER?

**2019 Status: Interpretation of both papers challenged** No clear evidence for GCE point sources

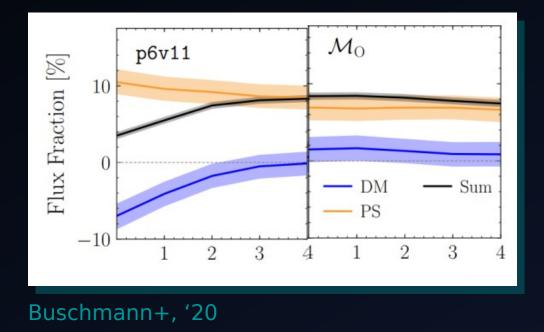


Bartels et al. 2016

mage: C.Weniger

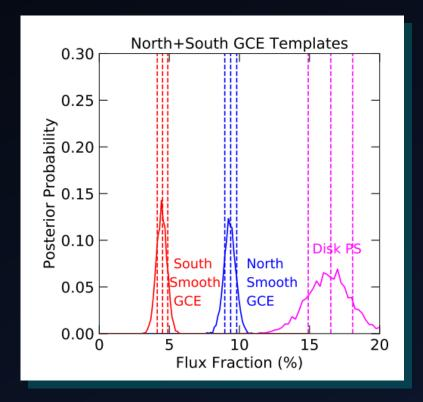
#### GCE: EVEN MORE RECENT DEVELOPMENTS

- Dark matter injection test issue shown indeed likely due to diffuse mismodeling
- Improved diffuse models: new model + spherical harmonics
- Point source preference robust to these specific variations and diffuse models



# GCE: EVEN MORE RECENT DEVELOPMENTS

- However, point source evidence not robust to all systematics
- Breaking signal template into north and south pieces:
  - Removes the point source evidence in our region
- Bonus: smooth asymmetry preferred over point source explanation in some cases

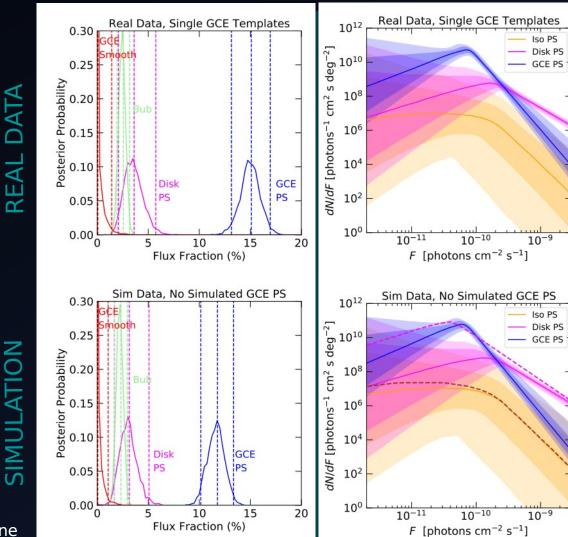


RL+Slatyer, '20 RL+Slatyer, '20

### SPURIOUS POINT SOURCES IN THE GCE

- Can be explained by an unmodeled asymmetry of the GCE
- Do not claim GCE is intrinsically asymmetric; likely also due to mismodeling

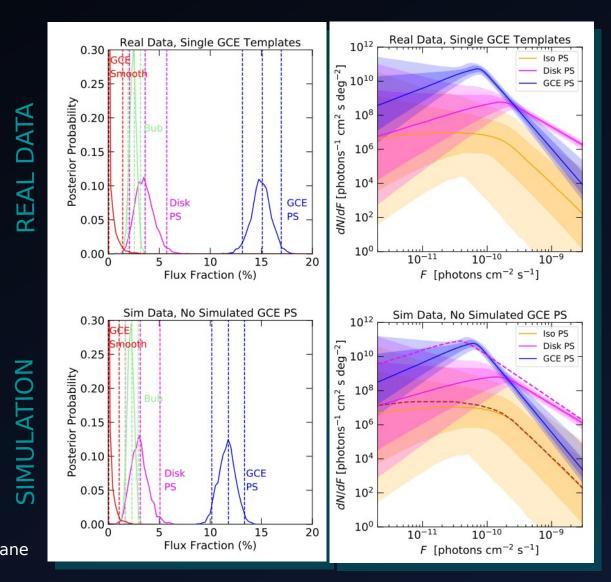




### SPURIOUS POINT SOURCES IN THE GCE

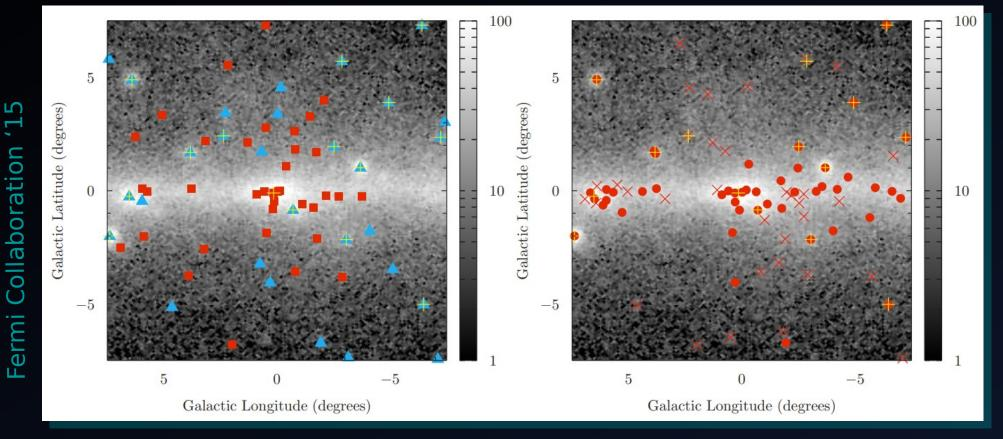
- Can be explained by an unmodeled asymmetry of the GCE
- Do not claim GCE is intrinsically asymmetric; likely also due to mismodeling
- More broadly, **any** mismodeling might cause a spurious point source signal:
  - incorrect model leads to increased variance relative to the data
  - This is also a feature of a point source signal!

Systematics still not well enough controlled: Claimed point source evidence for the GCE is still not robust RL+Slatyer, '20 RL+Slatyer, '20 RL+Slatyer, '20



### SYSTEMATICS: WHAT IS GOING ON?

#### SYSTEMATICS: POINT SOURCE ID?

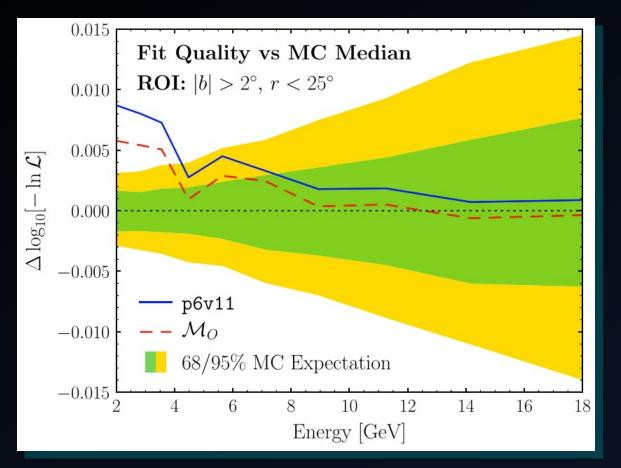


Point source catalog 1 (3FGL)

Point source catalog 2 (1FIG)

Different point sources "found" in different diffuse models!

### KEY POINT: ALL DIFFUSE MODELS ARE BAD

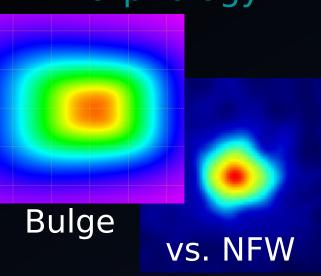


- Even the best diffuse models are far from good fits to the data
- Fitting to real data, and simulating based on best-fit parameters, does not return likelihoods expected within Poisson noise
- There is clearly a systematic here
- Better diffuse models are key to moving forward

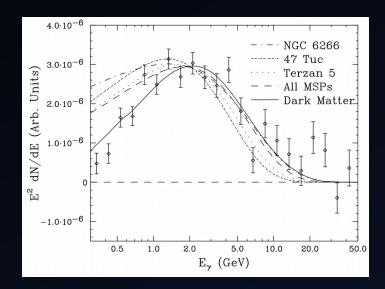
Buschmann+, '20

#### **CURRENT PICTURE**

#### Morphology



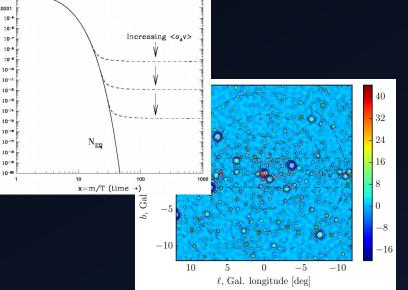
Not robustly known, but big implications **Energy Spectrum** 



Comparable to millisecond pulsars

Can be well fit with DM annihilating to hadrons

Well-explained by DM (Predicted by thermal relic cross section)

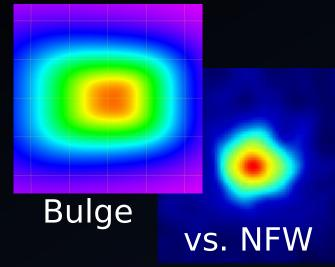


Intensity

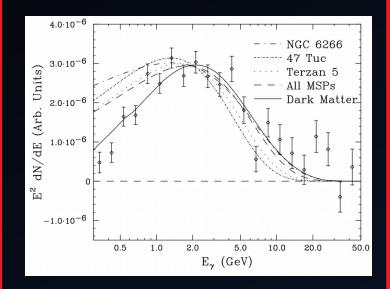
Tension for pulsars strong constraints on pulsar luminosity function

#### **CURRENT PICTURE**

#### Morphology



Not robustly known, but big implications Energy Spectrum

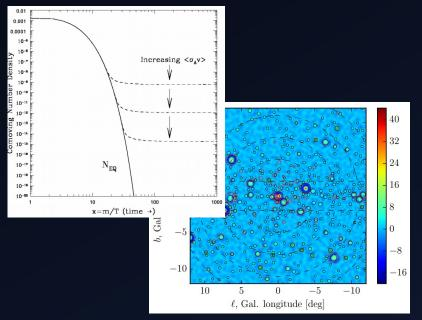


Comparable to millisecond pulsars

Can be well fit with DM annihilating to hadrons

Rebecca Leane

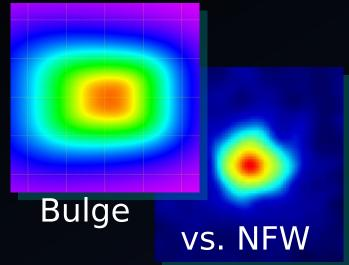
#### Intensity Well-explained by DM (Predicted by thermal relic cross section)



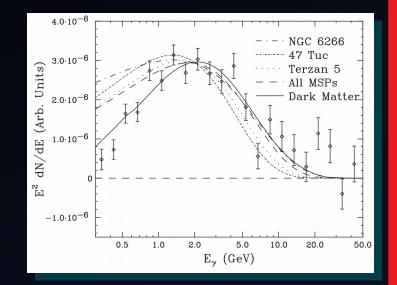
Tension for pulsars strong constraints on pulsar luminosity function

#### **CURRENT PICTURE**

Morphology



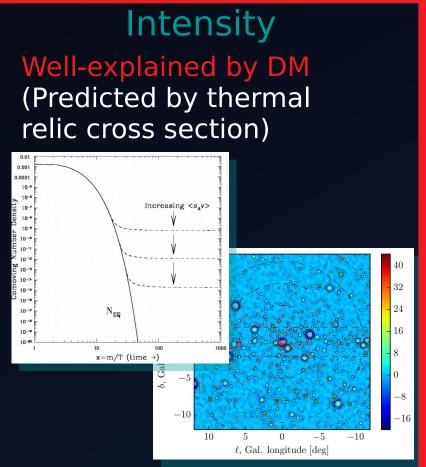
Not robustly known, but big implications **Energy Spectrum** 



Comparable to millisecond pulsars

Can be well fit with DM annihilating to hadrons

Rebecca Leane

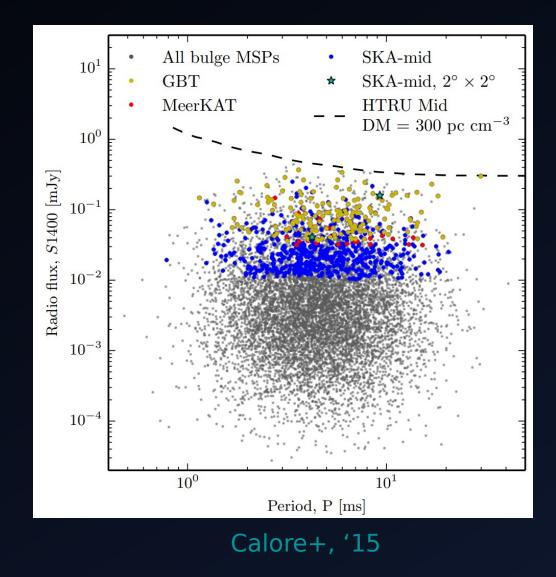


Tension for pulsars strong constraints on pulsar luminosity function

# MOVING FORWARD: DARK MATTER vs PULSARS

#### PULSARS?

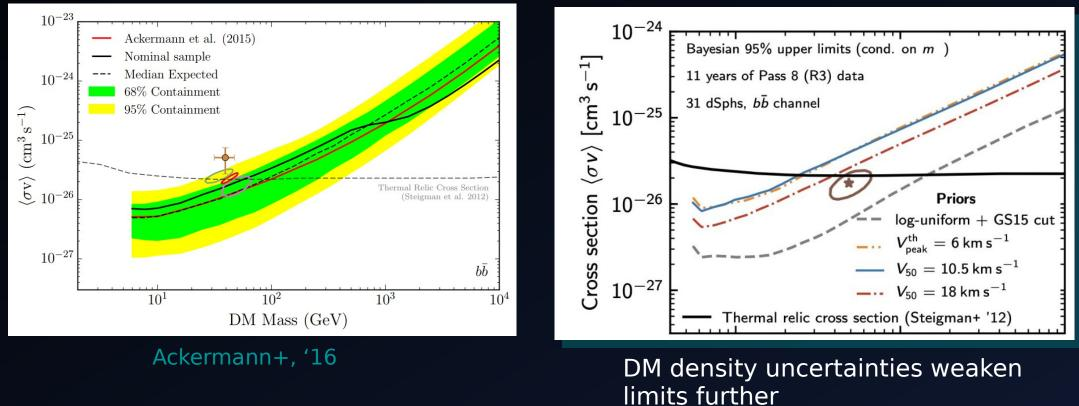
 Future detection of radio emission from pulsars by MeerKat and SKA



# DARK MATTER: WANT A SIGNAL ELSEWHERE

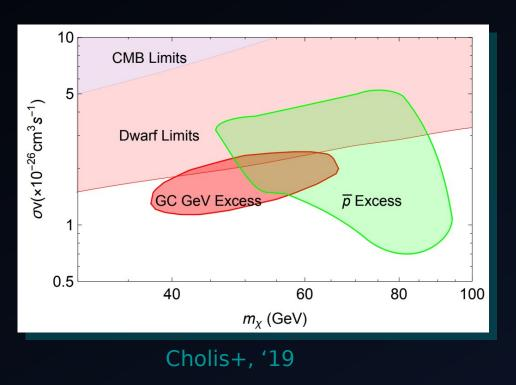
- Dwarf spheroidal observations ideal
- No tension with GCE at the moment, though if the GCE really is DM, signal likely should appear soon

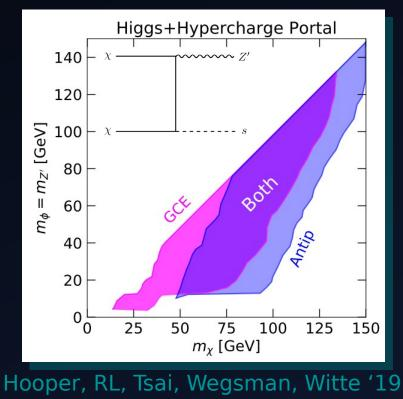
Ando+, '20



# SIGNAL ALREADY ELSEWHERE?

- Antiproton excess measured by cosmic-ray experiment AMS overlaps with GCE, though potentially only systematics
- Can be accommodated by fairly minimal models, not ruled out by collider or direct detection constraints





# OTHER AVENUES

- Energy spectrum: systematics large for Fermi below a GeV, which is where pulsars and dark matter differ most!
  - Measurements with MeV gamma-ray telescopes can shed light
- Machine learning: List+'20 finds smooth GCE preference
- Better measurements of dark matter density with Gaia
- Better diffuse models!

# SUMMARY

- Excess firmly detected, signal origin is unknown controversial signal!
- Exciting possibility: we are seeing evidence for annihilating dark matter
  - Main arguments for: signal has consistent intensity, spectrum, and potentially morphology
  - Argument against: potentially morphology, though systematics unclear
- Leading alternative explanation: pulsars
  - Main argument for: energy spectrum looks consistent (could also argue morphology)
  - Arguments against: where are they, and their x-ray binaries? We don't see them in any wavelength. How do you get such a large number of them in the galactic center?
  - If the GCE does arise from pulsars, it must be very different to those we know in the Milky Way
- Previous 2015 point source evidence has been challenged
  - Non-poissonian template fitting results have substantial uncontrolled systematics
  - Unmodeled asymmetries, or mismodeling more broadly might produce spurious point source signals
  - Updated wavelet study shows the previously found point sources actually cannot be the bulk of the excess
- Lots of ways forward: complementary searches for both dark matter and pulsars, +improving modeling!

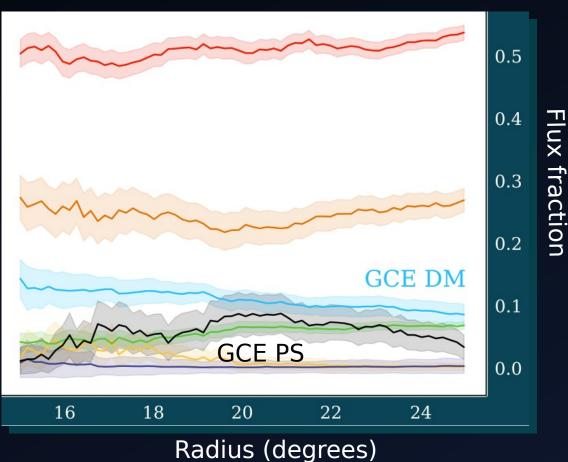
### The puzzle continues...

# EXTRA SLIDES

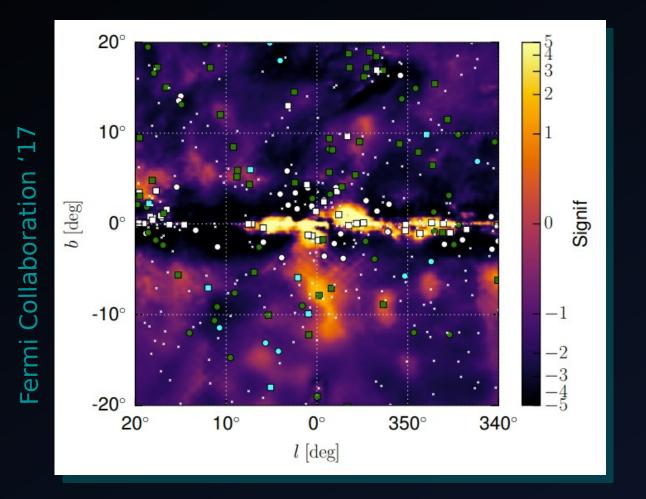
# ALTERNATE FITTING METHOD

List+, '20

- Train neutral networks on simulated datasets
- Finds same GCE flux fraction as non-Poissonian template fitting, but finds smooth GCE!
- Complementary handle on systematics

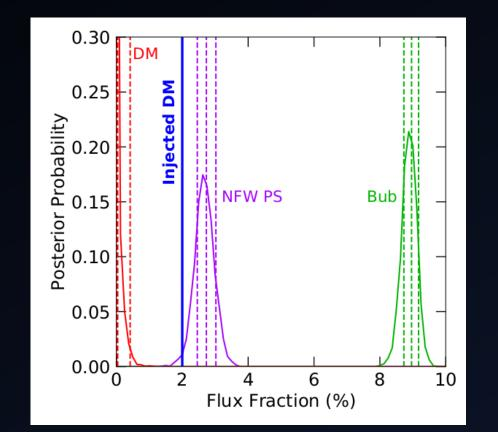


# SYSTEMATICS: POINT SOURCE ID?



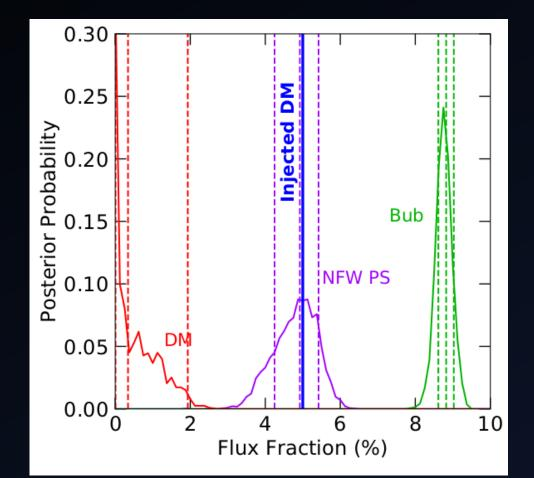
White dots show point sources that are detected at 7 sigma in one model, but not detected in the other

# What if we now instead analyze the data with NFW distributed PS instead of the PS bubbles?



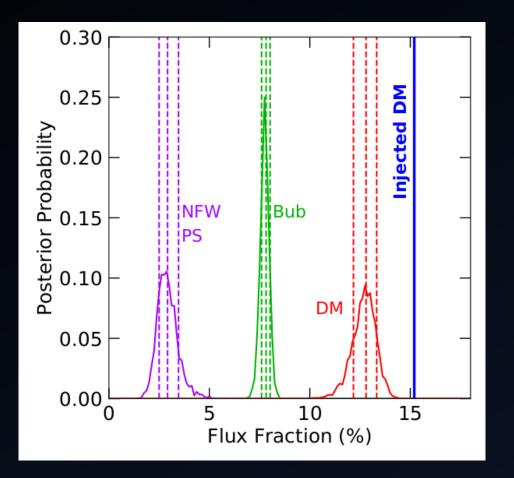
The dark matter signal is misattributed to point sources! RL+Slatyer (PRL '19)

### Add even more....



The dark matter signal is misattributed to point sources! RL+Slatyer (PRL '19)

## IS THERE A THRESHOLD IN SIMULATIONS?

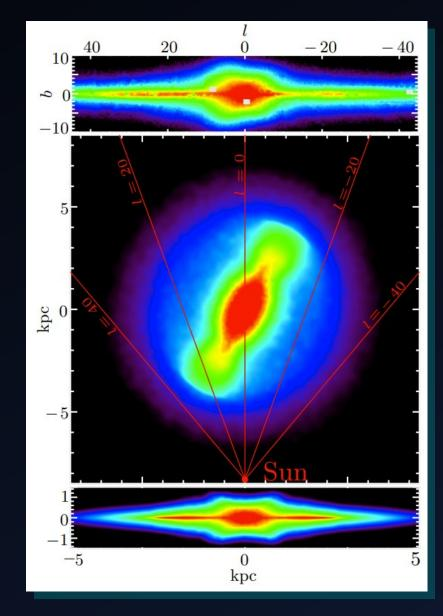


Inject an order of magnitude more DM (~15%)

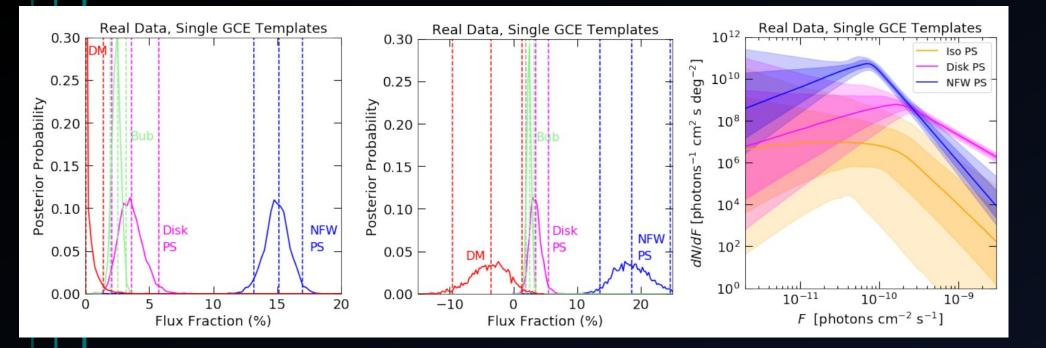
Takes this much to reconstruct DM, but still not all of it

RL+Slatyer (PRL '19)

# **BULGE SHAPE**

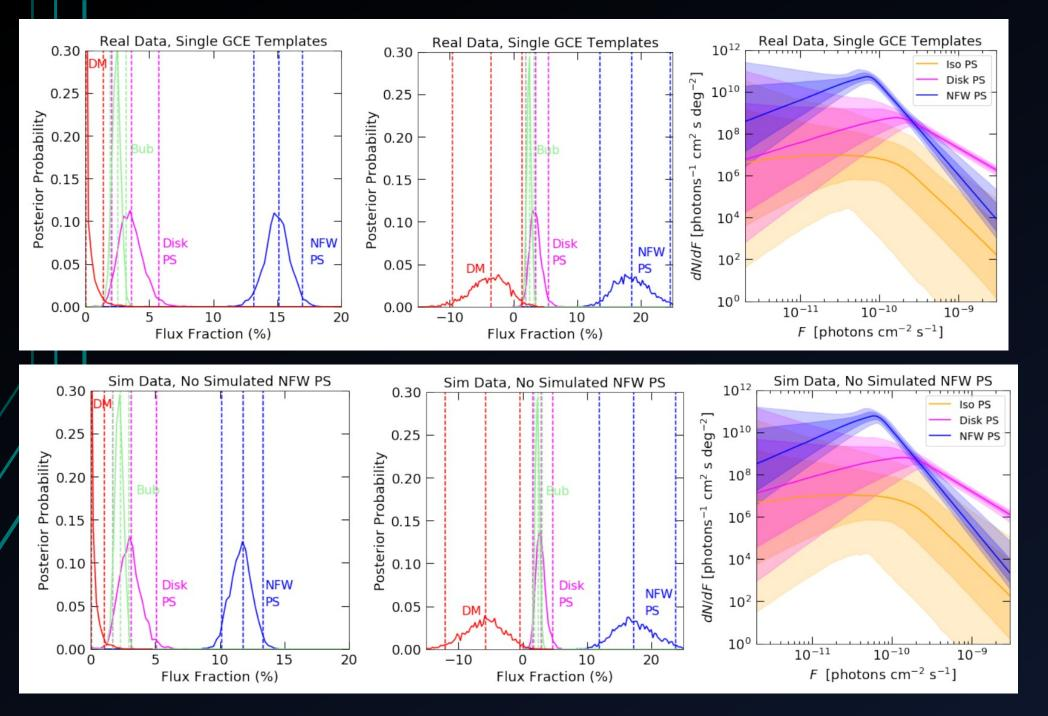


Bland-Hawthorn, Ortwin Gerhard '17



RL+Slatyer '20

### Real data, one excess template



RL+Slatyer '20

### Real data, one excess template

Simulated asymmetry, analyzed with one excess template

No simulated point sources

# SPURIOUS POINT SOURCES IN THE GCE

 Unmodeled asymmetry leads to a spurious point source signal as the GCE Behavior reproduced in detail in simulations

- More broadly, **any** mismodeling might cause a spurious point source signal:
  - An incorrect model leads to increased variance relative to the data
  - Increased variance is also a feature of a point source signal!
  - Thus, variance from mismodeling can be misattributed to variance from point sources (when they don't actually exist)

# SPURIOUS POINT SOURCES IN THE GCE

 Unmodeled asymmetry leads to a spurious point source signal as the GCE Behavior reproduced in detail in simulations

• More broadly, **any** mismodeling might cause a spurious point source signal:

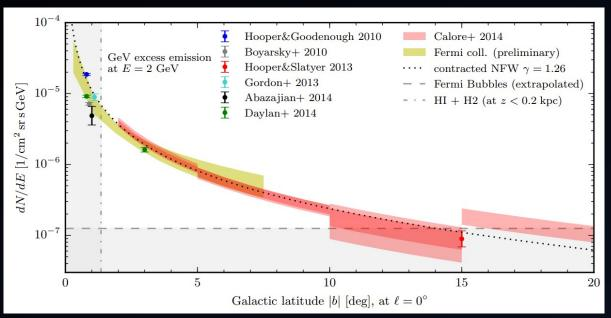
- An incorrect model leads to increased variance relative to the data
- Increased variance is also a feature of a point source signal!
- Thus, variance from mismodeling can be misattributed to variance from point sources (when they don't actually exist)

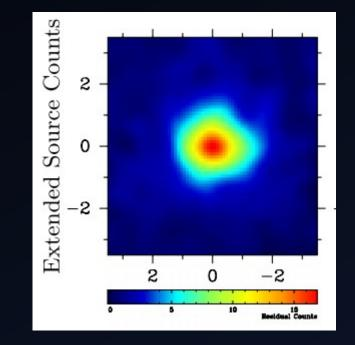
Systematics still not well enough controlled:

Leane+Slatyer, '20 Leane+Slatyer, '20 Claimed point source evidence for the GCE is not robust

# MORPHOLOGY

Calore et al '14

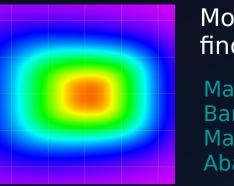




Abazajian+ Kaplinghat '12

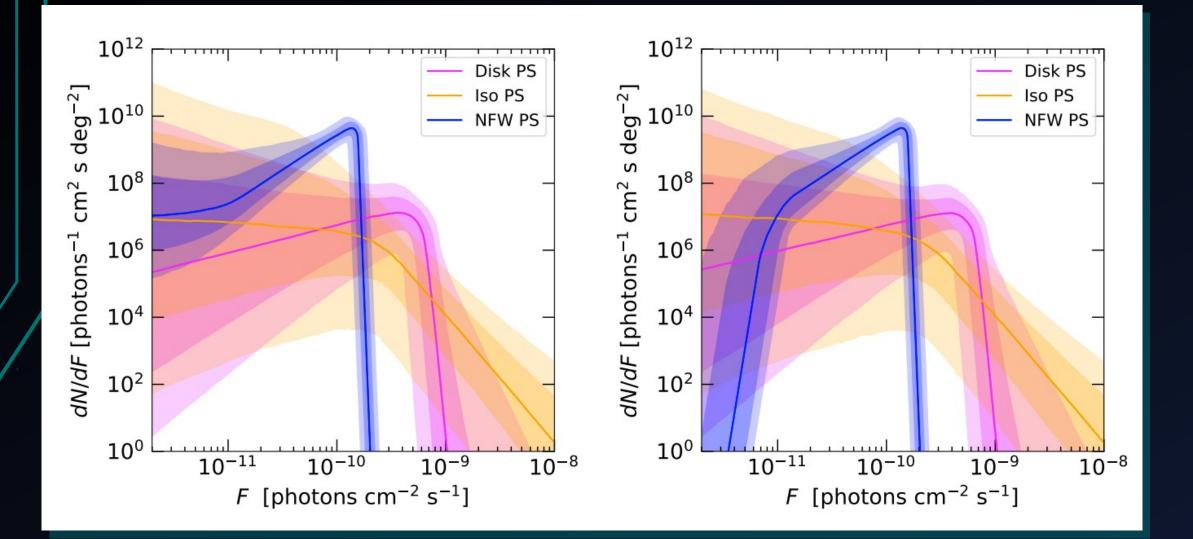
Spherically symmetric around Galactic Center

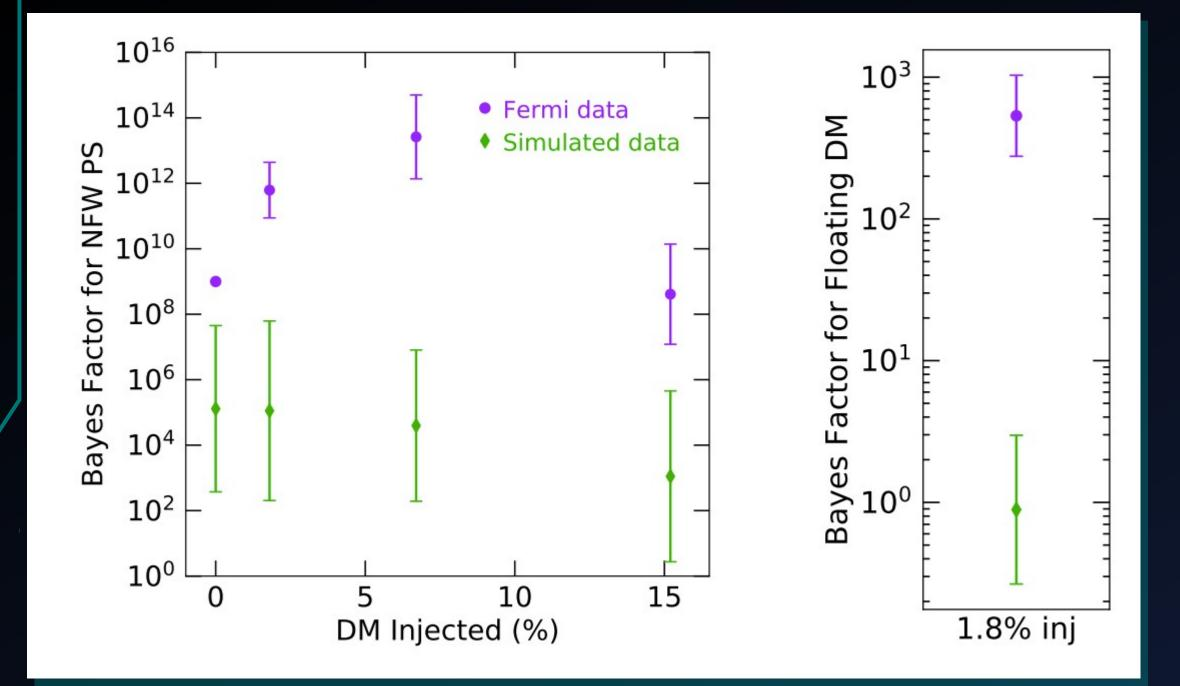
Scales like r <sup>-2.4</sup> extending out to around 10°, roughly fits standard dark matter (NFW) profile Hooper+Slatyer '13



#### More recent studies find bulge preference

Macias '16 Bartels '17 Macias '19 Abazajian '20





### REAL DATA vs SIMULATED DATA

